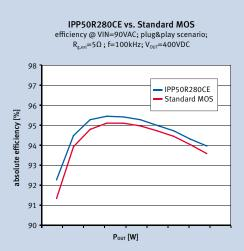


500V CoolMOS[™] CE Power MOSFET

The CoolMOS[™] CE is a new technology platform of Infineon's market leading high voltage power MOSFETs designed according to the revolutionary superjunction (SJ) principle.

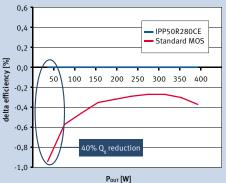
500V CE portfolio provides all benefits of a fast switching SJ MOSFET while not sacrificing ease of use. As the complete CE series, devices achieve extremely low conduction and switching losses and can make switching applications more efficient, more compact, lighter and cooler.

Efficiency comparison 500V CoolMOS[™] CE vs competitor standard MOSFET CCM PFC stage, 90VAC up to 400W





....



Features

- Reduced energy stored in output capacitance (E_{oss})
- High body diode ruggedness
- Reduced reverse recovery charge (Q_{rr})
- Reduced gate charge (Q_g)

Benefits

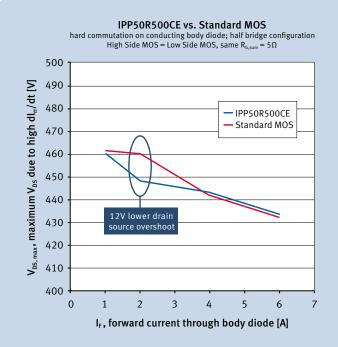
- Easy control of switching behavior
- Improved light load efficiency compared to previous CoolMOS™ generations
- Cost attractive alternative compared to standard MOSFETs
- Outstanding reliability with proven CoolMOS[™] quality combined with high body diode ruggedness

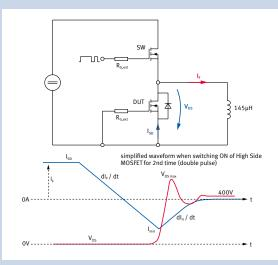
Applications

- Consumer
- Lighting
- PC Silverbox



500V CoolMOS[™] CE Power MOSFET





- From I_F=1 to I_F=4A better behaviour observed of 500V CE
- I_F > 4A same behaviour
- Body diode conduction < 2µs before turn-off</p>

| Product Portfolio CoolMOS™ CE | | | | | |
|-------------------------------|-------------------|--------------------|--------------|--------------|---------------------------|
| R _{DS(on)} | TO-220 FullPAK | TO-252 DPAK | то-220 | TO-247 | IPAK |
| 3000 mΩ | | IPD50R3k0CE* | | | IPU50R3k0CE* |
| 2000 mΩ | | IPD50R2k0CE** | | | IPU50R2k0CE** |
| 1400 mΩ | | IPD50R1k4CE* | | | IPU50R1k4CE* |
| 950 mΩ | IPA50R950CE | IPD50R950CE | | | IPU50R950CE* |
| 800 mΩ | IPA50R800CE* | IPD50R800CE* | | | |
| 650 mΩ | IPA50R650CE* | IPD50R650CE* | | | |
| 500 mΩ | IPA50R500CE | IPD50R500CE | IPP50R500CE | | |
| 380 mΩ | IPA50R380CE* | IPD50R380CE* | IPP50R380CE* | | |
| 280 mΩ | IPA50R280CE | IPD50R280CE | IPP50R280CE | IPW50R280CE | |
| 190 mΩ | IPA50R190CE* | | IPP50R190CE* | IPW50R190CE* | |
| Applications | Consumer | Consumer, Lighting | PC Silverbox | PC Silverbox | SSL: Solid State Lighting |

* Samples available by O3 / 2012

samples available by Q3 / 2012

** Samples available by Q4 / 2012

Published by Infineon Technologies Austria AG 9500 Villach, Austria

© 2012 Infineon Technologies AG. All Rights Reserved.

Visit us: www.infineon.com

ATTENTION PLEASE!

INFORMATION

The information given in this document shall in no event be regarded as a guarantee of conditions or characteristics ("Beschaffenheitsgarantie"). With respect to any examples or hints given herein, any typical values stated herein and/ or any information regarding the application of the device, Infineon Technologies hereby disclaims any and all warranties and liabilities of any kind, including without limitation warranties of non-infringement of intellectual property rights of any third party.

For further information on technology, delivery terms and

conditions and prices please contact your nearest Infineon

Technologies Office (www.infineon.com).

WARNINGS

Due to technical requirements components may contain dangerous substances. For information on the types in question please contact your nearest Infineon Technologies Office. Infineon Technologies Components may only be used in life-support devices or systems with the express written approval of Infineon Technologies, if a failure of such components can reasonably be expected to cause the failure of that life-support device or system, or to affect the safety or effectiveness of that device or system. Life support devices or systems are intended to be implanted in the human body, or to support and/or maintain and sustain and/or protect human life. If they fail, it is reasonable to assume that the health of the user or other persons may be endangered.

nsumer Lighting PC Power LED

Order Number: B152-H9688-X-X-7600-DB2012-0003 Date: 10 / 2012

Product Portfolio CoolMOSTM CI

Simplified test circuit